5th Slide Set Cloud Computing

Prof. Dr. Christian Baun

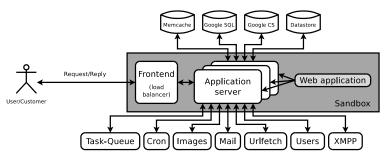
Frankfurt University of Applied Sciences (1971–2014: Fachhochschule Frankfurt am Main) Faculty of Computer Science and Engineering christianbaun@fb2.fra-uas.de

Agenda for Today

- Google App Engine
 - Google App Engine APIs
 - Required software
 - Working with the Google App Engine
 - Simple example with the Google App Engine
 - Resource limitations (Quotas)
 - Realize a guestbook with the Google App Engine

Google App Engine (GAE)

- Platform service for web applications (Python, Java, Go and PHP)
 - Available since May 2008
- Scales automatically as required
- Usage is free of charge under some of quantity limits
- Applications can use different infrastructure and storage services



• Free reimplementations: AppScale, typhoonAE (†), JBoss CapeDwarf

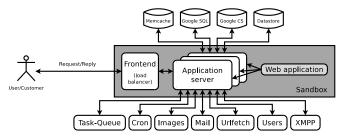
Google App Engine APIs (1/5)

Authentication (Users)

- Authentication/Authorization is possible via Google accounts
- Implementing an own authentication solution is not necessary

Datastore

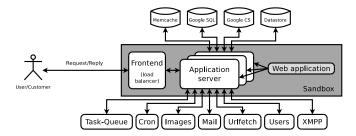
- Persistent storage, implemented as a key/value database
- Transactions are atomic
- For the definition, retrieval and manipulation of data, an own language, the GQL (Google Query Language) is provided
 - GQL has similar with SQL (Structured Query Language)



Google App Engine APIs (2/5)

Memcache

- High-performance storage for temporary data, consisting of main memory
- Very fast access times
- Each record is stored with a unique key
- For each record, a time to live in seconds is specified
 - If the time to live has expired, the record will be removed from memcache
- Depending on the workload of the memcache, it can happen that records are erased earlier



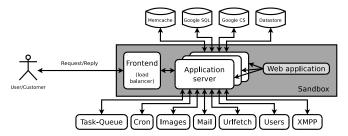
Google App Engine APIs (3/5)

URL Fetch

- Allows to access internet content
- Communication is possible via RESTful web services
 - Supported methods: GET, POST, PUT, DELETE and HEAD

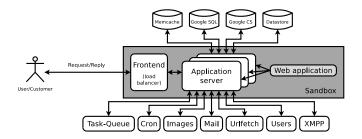
Mail

- Sending and Receiving emails via the Gmail gateway
- The sender address of the e-mail cannot be freely selected
 - Allowed sender addresses are the email address of the logged in user or the email address of the owner of the application



Google App Engine APIs (4/5)

- Google Cloud Storage
 - Option to access/create objects inside the Google CS storage service
- Image Manipulation
- Functions to rotate, flip, crop images and to change the image size
- Messaging via XMPP (service shutdown in October 2017)
 - Messages can be sent to any XMPP-compatible messaging system (e.g. Google Talk) and can be received



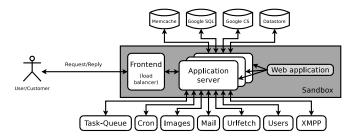
Google App Engine APIs (5/5)

Google Cloud SQL

- Is a database service for relational databases
- Users can choose between MySQL and PostgreSQL

Cron

- The cron service allows to configure regularly scheduled tasks that operate at defined times or regular intervals
- A cron job makes an HTTP GET request to a URL as scheduled



Working with the GAE

- Applications are available online: http://<application_name>.appspot.com
- The dashboard contains all important information about the application https://console.cloud.google.com/appengine
- Multiple versions of each application can be uploaded
 - Each version can be accessed directly http://<version>.latest.<application_name>.appspot.com
 - Good for testing

Required Software

- Browser
- Google App Engine SDK for Python (and/or JAVA/PHP/Go)
 - https://cloud.google.com/appengine/downloads
 - Available for Linux/UNIX, MaxOS X and Windows
- Some useful tools
 - Google Cloud Tools for Eclipse
 - PyDev extension for Eclipse (for Python applications)
 - http://pydev.org

Python under Linux

GAE supports only Python 2.7

```
$ python --version
Python 2.7.2
```

Installation of the SDK

```
$ wget https://storage.googleapis.com/appengine-sdks/featured/
google_appengine_1.9.63.zip
$ unzip google_appengine_1.9.63.zip
$ echo -e "export PATH=\$PATH:~/google_appengine \n" > ~/.bashrc
$ bash
$ appcfg.py -h
Usage: appcfg.py [options] <action>
...
```

The Python 2.5.2 support has expired

Hard Limits of the GAE

- Only few programming languages are supported
- Communication with other web applications or servers is only possible via URL Fetch, XMPP or email
 - Only via the ports 80, 443, 4443, 8080-8089, 8188, 8444 and 8990
 - Communication via FTP or SSH is impossible
- Maximum time, allowed for a response: 60 s
- Maximum size of. . .
 - HTTP replys: 32 MB
 - Emails including the attachment(s): 1 MB
 - Incoming and outgoing XMPP messages: 100 kB
 - Images, which are processed by the API: 1 MB
 - Records in the datastore and memcache: 1 MB
- Read-only access to the file system

Quotas and pricing

https://cloud.google.com/appengine/quotas https://cloud.google.com/appengine/pricing



Latest Developments of the Google App Engine

Second Generation runtimes enable portable web apps

App Engine's original release predates Google Cloud Platform and its rich set of services that support modern web apps. When App Engine first launched, GCP services like Cloud Datastore and Firebase Authentication didn't exist yet, so we built App Engine APIs for common web app functionality, like storage, caching and queueing. This helped customers write apps with minimal setup, but it also led to reduced code portability.

The new Python 3.7 runtime supports the Google Cloud client libraries so you can integrate GCP services into your app, and run it on App Engine, Compute Engine or any other platform. At Google Cloud Next we also announced Cloud Scheduler and Cloud Tasks—services that mirror App Engine's popular scheduling and queueing functionality (App Engine cron and Task Queues). We are progressively evolving the original App Engine APIs to make them accessible across all GCP platforms. At this time, the original App Engine-only APIs are not available in Second Generation runtimes, including Python 3.7.

Source

https://cloud.google.com/blog/products/gcp/introducing-app-engine-second-generation-runtimes-and-python-3-7 Date: August 8th, 2018

An Attempt to look to the Future

- Situation now:
 - The 1st generation of the App Engine is the perfect tool to do a rapid development of web applications...
 - by the cost of being limited to using the set proprietary API and a whitlist of third-party libraries.
 - Python 2.7 will not be maintained past 2020
 - https://pythonclock.org
 - It is unlikely that Google will provide the 1st generation of the App Engine with Python 2 forever
 - The 2nd generation of the App Engine has fewer restrictions on the runtime environment...
 - but no App Engine APIs
 - https://cloud.google.com/appengine/docs/standard/python3/ python-differences
 - The migration of Python 2 source code to Python 3 is not simple
 - Better don't start new GAE projects with Python 2 now

GAE Example – Guestbook

- Objective: Develop a guestbook
- Main features:
 - Authentication information of Google are used
 - Data is stored in the Datastore
 - Records can be erased
 - Web pages are created using the webapp framework

This example uses Python 2.7 and closely follows this tutorial: **Developing and deploying an application on Google App Engine** http://www.youtube.com/watch?gl=DE&hl=de&v=bfg0-LXGpTM



Configuration File - app.yaml

For each application, a configuration file app.yaml must exist

```
application: cloud-vorlesung
version: 1
api_version: 1
runtime: python27
threadsafe: no
handlers:
- url: .*
```

script: main.py

- application: Application name
- version: Version of the application
- runtime: Runtime environment
 - python27 ⇒ Python 2.7
- api_version: API-Version of the GAE
 - Version 1 is the latest one
- handlers: URLs mapped to scripts
 - In this example, all requests to the Python script are forwarded to main.py

Mini Application

 For each application, a directory with the equal name should exist locally

```
$ mkdir cloud-vorlesung
$ cd cloud-vorlesung
```

Create the mini application in main.py

```
1 #!/usr/bin/env python
2
3 print "Hallo Vorlesung"
```

• Start with the mini application with the development server

```
$ dev_appserver.py cloud-vorlesung/
INFO 2013-10-05 14:08:48,702 sdk_update_checker.py:245] Checking for updates to the SDK.
INFO 2013-10-05 14:08:49,113 api_server.py:138] Starting API server at: http://localhost:41116
INFO 2013-10-05 14:08:49,296 dispatcher.py:164] Starting module "default" running at: http://localhost:8080
INFO 2013-10-05 14:08:49,297 admin server.py:117] Starting admin server at: http://localhost:8000
```



Test Mini Application



The development server returns information about what happened

```
$ dev_appserver.py cloud-vorlesung/
INFO 2013-10-05 14:16:08,991 sdk_update_checker.py:245] Checking for updates to the SDK.
INFO 2013-10-05 14:16:09,545 api_server.py:138] Starting API server at: http://localhost:33666
INFO 2013-10-05 14:16:09,636 dispatcher.py:164] Starting module "default" running at: http://localhost:8080
INFO 2013-10-05 14:16:09,638 admin_server.py:117] Starting admin server at: http://localhost:8000
INFO 2013-10-05 14:16:12,391 module.py:593] default: "GET / HTTP/1.1" 200 16
INFO 2013-10-05 14:16:12,785 module.py:593] default: "GET /favicon.ico HTTP/1.1" 200 16
```

ullet There was a successful request \Longrightarrow HTTP status code 200

Simple Output with a better Source Code Basis

app.yaml

```
application: cloud-vorlesung
version: 2
api_version: 1
runtime: python27
threadsafe: no

handlers:
- url: .*
script: main.py

libraries:
- name: webapp2
version: latest
```

\$ dev_appserver.py cloud-vorlesung/



main.py

```
1 #!/usr/bin/env python
 2 import os, sys
 3 import wsgiref.handlers
   import webapp2
 5 from google.appengine.ext.webapp.util import run wsgi app
   class SayHello(webapp2.RequestHandler):
     # Method to process HTTP GET requests
     def get(self):
       self.response.headers['Content-Type'] = 'text/plain'
10
       self.response.out.write('Hello! This is the SavHello handler')
11
12
   # When the application receives a request, it tries to find the
   # matching entry and then calls the corresponding handler
   app = webapp2.WSGIApplication([('/', SavHello)],
16
                               debug=True)
17
18
   def main():
19
     # Runs a WSGI application in App Engine's CGI environment
20
     run_wsgi_app(app)
21
22
   # Program can act as either reusable module, or standalone program
   if __name__ == "__main__":
24
     main()
```

- A handler processes the HTTP GET requests
 - The HTTP GET requests are assigned to a class

Guestbook – main.py (1/2)

```
1 #!/usr/bin/env pvthon
   import os, sys
   import wsgiref.handlers
  import webapp2
  from google.appengine.ext import db
 6 from google.appengine.ext.webapp.util import run_wsgi_app
   from google.appengine.ext.webapp import template
   class guestbook(db.Model):
                                                                       # Name of the datastore: guestbook
10
     message = db.StringProperty(required=True)
                                                                       # Define the structure of the datastore
11
     when = db.DateTimeProperty(auto_now_add=True)
12
     who = db.StringProperty()
13
14
   class ShowGuestbookPage(webapp2.RequestHandler):
15
     def get(self):
                                                                       # Method to process HTTP GET requests
16
       shouts = db.GqlQuery('SELECT * FROM guestbook ORDER BY when DESC') # Request for the Datastore
17
       values = {'shouts': shouts}
18
       self.response.out.write(template.render('main.html', values)) # Forward the data to main.html
19
20
   class MakeGuestbookEntry(webapp2.RequestHandler):
21
     def post(self):
                                                                       # Method to process HTTP POST requests
22
       shout = guestbook(message=self.request.get('message'),
                                                                       # Grab the data from the HTML form
23
                       who=self.request.get('who'))
24
       shout.put()
                                                                       # Write into the datastore
25
       self.redirect('/')
                                                                       # Redirect to URI /
```

Guestbook – main.py (2/2)

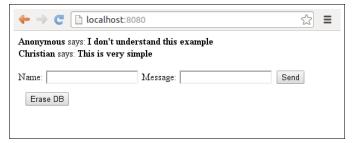
```
class EraseAllEntries(webapp2.RequestHandler):
27
     def post(self):
                                                                       # Method to process HTTP POST requests
28
       erase_all_query = guestbook.all(keys_only=True)
29
       db.delete(erase_all_query.fetch(limit=None))
                                                                       # Erase all entries in guestbook
30
       self.redirect('/')
                                                                       # Redirect to URT /
31
32
   # When the application receives a URI request, it tries to find the
33
   # matching entry and then calls the corresponding handler
34
   app = webapp2.WSGIApplication([('/', ShowGuestbookPage),
35
                                ('/make_entry', MakeGuestbookEntry),
36
                                ('/erase all', EraseAllEntries)].
37
                                debug=True)
38
39
   def main():
40
     # Runs a WSGI application in App Engine's CGI environment
41
     run_wsgi_app(app)
42
43
   # Program can act as either reusable module, or standalone program
   if name == " main ":
45
     main()
```

Guestbook - main.html

```
<!DOCTYPE HTML PUBLIC "-//W3C//DTD HTML 4.01 Transitional//EN"</p>
          "http://www.w3.org/TR/html4/loose.dtd">
   <html>
   <head><title>Simple Guestbook with the Google App Engine</title></head>
   <body>
   {% for shout in shouts %}
   <div>
9
      {% if shout.who %}
10
         <b>{{shout.who}}</b>
11
      {% else %}
12
         <b>Anonymous</b>
13
    {% endif %}
14
      savs:
15
      <b>{{shout.message}}</b>
16 </div>
   {% endfor %}
18
19
   >
20
   <form action="make_entry" method="post" accept-charset="utf-8">
   Name: <input type="text" size="20" name="who" value="" if="who">
   Message: <input type="text" size="20" name="message" value="" if="message">
   <input type="submit" value="Send"></form>
24
25
   <form action="erase_all" method="post" accept-charset="utf-8">
   28
    <input type="submit" value="Erase DB">
29
   </form>
30
31 </body></html>
```

Result

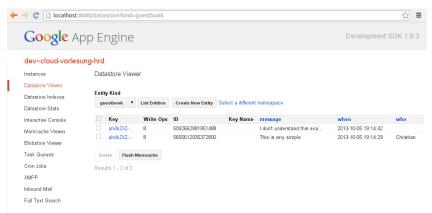






Helpful Tool: Development Console

- Part of the development server
 - Available at http://localhost:8000



Upload Application and check Log Data

Application upload via appcfg.py from the SDK

```
$ appcfg.py --email=wolkenrechnen@gmail.com update cloud-vorlesung/
```

Get the log data via appcfg.py

```
$ appcfg.py --email=wolkenrechnen@gmail.com request_logs cloud-vorlesung/ logs.txt
```

```
$ cat logs.txt

87.178.89.156 - - [29/Apr/2010:06:01:20 -0700] "GET / HTTP/1.1" 200 540 - "Mozilla/5.0

(X11; U; Linux i686; de; rv:1.9.0.6) Gecko/2009020409 Iceweasel/3.0.14 (Debian-3.0.14-1),gzip(gfe)"

87.178.89.156 - - [29/Apr/2010:06:01:20 -0700] "GET /favicon.ico HTTP/1.1" 404 124 - "Mozilla/5.0

(X11; U; Linux i686; de; rv:1.9.0.6) Gecko/2009020409 Iceweasel/3.0.14 (Debian-3.0.14-1),gzip(gfe)"
```

- IP address of the client
- Date of the request
- Time of the request
- HTTP request

- HTTP status code (server response)
- Size of the response in bytes
- Client information
 - . . .