9th Slide Set Cloud Computing

Prof. Dr. Christian Baun

Frankfurt University of Applied Sciences (1971-2014: Fachhochschule Frankfurt am Main) Faculty of Computer Science and Engineering christianbaun@fb2.fra-uas.de

Agenda for Today

- Virtualization
 - Benefits of virtualization
 - Drawbacks and limitations of virtualization
- Concepts of virtualization
 - Partitioning
 - Hardware emulation
 - Application virtualization
 - Full virtualization (Virtual Machine Monitor)
 - Paravirtualization (Hypervisor)
 - Hardware virtualization
 - Operating system-level virtualization / Container / Jails
 - Storage virtualization (SAN)
 - Network virtualization (VLAN)

Virtualization – Fundamentals

- By using virtualization, the resources of a computer system can be split and used by multiple independent operating system instances
- Several fundamentally different approaches and technologies exist to implement virtualization
- Each virtual machine (VM)...
 - behaves like any other computer, with own components
 - runs inside an isolated environment on a physical machine
- Inside a VM, an operating system with applications can be installed, exactly like on a physical computer
 - The applications do not notice that they are located inside a VM
- Requests of the operating system instances are captured by the virtualization software and converted for the existing physical or emulated hardware
 - The VM itself does not become aware of the virtualization layer between itself and the physical hardware

History of Virtualization

- Virtualization is not a new concept
 - Introduced in the 1960s by IBM for mainframes
- 1970/71: IBM introduced the Virtual Machine Facility/370 (VM/370)
 - On this platform, multi-user operation is implemented by using multiple single-user mode instances, which are executed in virtual machines
 - Each VM is a complete duplicate of the underlying physical hardware

Sources

- Creasy RJ. The origin of the VM/370 time-sharing system.
 IBM Journal of Research and Development 25 (1981), No. 5, 483–490
- Amit Singh. An Introduction to Virtualization. 2004 http://www.kernelthread.com/publications/virtualization/

Virtualization Concepts

- Different virtualization concepts exist:
 - Partitioning
 - Hardware emulation
 - Application virtualization
 - Full virtualization (Virtual Machine Monitor)
 - Paravirtualization (Hypervisor)
 - Hardware virtualization
 - Operating system-level virtualization / Container / Jails
 - Storage virtualization (SAN)
 - Network virtualization (VLAN)
 - . . .

- If partitioning is used, the total amount of resources can be split to create subsystems of a computer system
 - Each subsystem may contain an executable operating system instance
 - Each subsystem can be used like an independent computer system
- Partition Partition **Application Application** Operating System Operating System Hardware
- The resources (CPU, main memory, storage...) are managed by the firmware of the computer and assigned to the VMs
- Partitioning is used, e.g. in IBM mainframes (zSeries) and midrange systems (pSeries) with Power5/6/7 CPUs
 - Resource allocation is possible during operation without having to restart
 - On a modern mainframe computer several hundred to thousands of Linux instances to operate simultaneously
- Modern CPUs only support the partitioning of the CPU itself and not of the entire system (Intel Vanderpool, AMD Pacifica)
 - Partitioning is not used for desktop environments

Partitioning Example – Watson (1/2)

- February 2011: Watson wins the Quiz Jeopardy Challenge in the U.S.
 - Watson is a cluster of 90 IBM Power 750 servers with 2,880 Power7 CPU cores (each with 8 cores per CPU) and 16 TB RAM

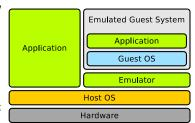


Partitioning Example – Watson (2/2)

- Partitions can be created at each one of the 90 nodes
 - Each partition may contain an AIX, Linux or IBM i (formerly OS/400)
 - The partitions are independent installations
 - Each partition can contain a different operating system
- On each node runs a POWER Hypervisor
 - It controls the hardware access
- Since Power6, running partitions can be relocated without interruption from one physical server to another one (Live Partition Mobility)
- Partitions can share main memory (⇒ Active Memory Sharing)
 - Active Memory Expansion is able to compress storage pages
 - Depending on the application, compression is faster compared with relocating or swapping

Hardware Emulation

- Emulation duplicates the complete hardware of a computer system, to allow the execution of an unmodified operating system, which is designed for a different hardware architecture (CPU)
 - Exception: Wine
 - Wine does not emulate hardware, but only the interfaces of the Windows operating system



Advantages and Drawbacks

- Drawbacks of emulation:
 - Development is very expensive
 - Performance is low compared with virtualization
- Important distinction: **emulation** ≠ **virtualization**
- Some emulators: Bochs, QEMU, PearPC, Wabi, DOSBox, Microsoft Virtual PC (the MacOS X/PowerPC version is a x86 emulator)

Selection of Emulators

Name	License	Host	Emulated architecture	Guest system
Bochs v2.3.6	LGPL	Linux, Solaris, MacOS,	×86, AMD64	Linux, DOS, BSD,
		Windows, IRIX, BeOS		Windows, BeOS
QEMU v0.9.0	GPL	Linux, BSD, Solaris,	x86, AMD64, PowerPC,	Linux, MacOS-X,
		BeOS, MacOS-X	ARM, MIPS, Sparc	Windows, BSD
DOSBox v0.72	GPL	Linux, Windows, OS/2,	×86	DOS
		BSD, BeOS, MacOS-X		
DOSEMU v1.4.0	GPL	Linux	×86	DOS, Windows bis 3.11
PearPC v0.4.0	GPL	Linux, MacOS-X	PowerPC	Linux, MacOS-X,
		Windows		BSD
Baseilisk II v0.9-1	GPL	Linux, various UNIX,	680×0	MacOS ≤ 8.1
		Windows NT4, BeOS,		
		Mac OS, Amiga OS		
Wabi v2.2	proprietary	Linux, Solaris	×86	Windows 3.x
MS Virtual PC v7	proprietary	MacOS-X	×86	Windows, (Linux)
M.A.M.E. v0.137	MAME-Lizenz	Linux, Windows, DOS,	various Arcade	various Arcade
		BeOS, BSD, OS/2		
SheepShaver	GPL	Linux, MacOS-X, BSD	PowerPC, 680x0	MacOS 7.5.2 bis
		Windows, BeOS		MacOS 9.0.4
Hercules 3.07	QPL	Linux, MacOS-X, BSD	IBM mainframes	IBM System/360,
		Solaris, Windows		370, 390

- The table is not complete!
- Many more emulators exist

Example of a current Emulator - JSNES

- JSNES emulates the Nintendo Entertainment System (NES)
- The emulator is implemented in JavaScript and executes in the browser
- http://fir.sh/projects/jsnes/
- Free Software (GPLv3)

Ben Firshman JSNES



Mario Bros.

Running: 44.40 FPS

web browser.

Date: May 18th 2011

Latest Development: Browser emulates PC – islinux

http://www.webmonkey.com/2011/05/yes-virginia-that-is-linux-running-on-javascript/

Author: Scott Gilbertson JavaScript never seems to get any respect. It's not a real programming language, detractors complain, it's just some script language that runs in the web browser. We're not sure what makes JavaScript less "real" to some, but thanks to today's web browsers, JavaScript has become a very powerful language. Powerful enough to run Linux in your web browser. French developer Fabrice Bellard has built a JavaScript-based x86 PC emulator capable of running Linux inside a

```
hecking if image is initramfs...it isn't (bad gzip magic numbers); looks like
 reeing initrd memory: 2048k freed
otal HugeTLB memory allocated, 0
 o scheduler noop registered
o scheduler anticipatory registered
o scheduler deadline registered
io scheduler cfq registered (default)
teal Time Clock Driver v1.12ac
S clipboard: I/O at 0x03c0
Gerial: 8250/16550 driver $Revision: 1.90 $ 4 ports, IRQ sharing disabled
erial8250: tty50 at I/O 0x3f8 (irq = 4) is a 16450
RAMDISK driver initialized: 16 RAM disks of 4096K size 1024 blocksize
.oop: loaded (max 8 devices)
TCP cubic registered
NET: Registered protocol family 1
NET: Registered protocol family 17
Using IPI Shortcut mode
 ime: pit clocksource has been installed
AMDISK: ext2 filesystem found at block 0
RAMDISK: Loading 2048KiB [1 disk] into ram disk... done.
XT2-fs warning: maximal mount count reached, running e2fsck is recommended
VFS: Mounted root (ext2 filesystem).
reeing unused kernel memory: 124k freed
 oted in 8,961 s
Welcome to JS/Linux
 inux (none) 2.6.20 #2 Mon Aug 8 23:51:02 CEST 2011 i586 GNU/Linux
© 2011 Fabrice Bellard - News - FAQ - Technical notes
```

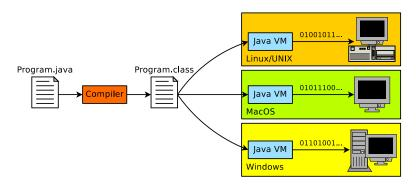
Image Source: http://bellard.org/jslinux/

If you'd like to try it out, point Firefox 4 or Chrome 11 to the demo page. Keep in mind that this is just Linux, no X Window or other graphical interface, just the command line, a small C compiler and QEmacs, Bellard's emacs clone. Still, it's really Linux, really running in your web browser, really using JavaScript to emulate hardware.

Application Virtualization

- Applications are executed inside a virtual environment, which uses local resources and provides all the components, which are required by the application
 - The VM is located between the executed application and the operating system
- Popular example: Java Virtual Machine (JVM)
 - The JVM is the part of the Java Runtime Environment (JRE), which executes the Java bytecode
 - The JVM is for Java programs the interface to the computer system and its operating system
- Advantage: Platform independence
- Drawback: Reduced performance, compared with native execution

Principle of the Java Virtual Machine (JVM)



- The compiler javac compiles source code into architecture-independent .class files, which contain bytecode, that can be executed in the Java VM
- The program java launches a Java application inside a Java VM

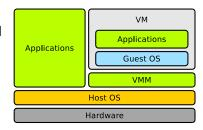
VMware ThinApp

http://www.vmware.com/products/thinapp/

- Further example of application virtualization: VMware ThinApp
 - Until 2008, the software was named Thinstall
- Packs Windows applications into single .exe files
- The application becomes portable and can be used without local installation
 - Applications can, e.g. be executed from an USB flash memory drive
- No entries are inserted into the Windows registry and no environment variables or DLL files are created on the system
- User preferences and created documents are stored inside a separate sandbox
- Drawback: The software only supports Microsoft Windows

Full Virtualization (1/3)

- Full virtualization software solutions provide each VM a complete virtual PC environment, including an own BIOS
 - Each guest operating system gets its own VM with virtual resources (e.g. CPU, main memory, storage drives, network adapters)
- A Virtual Machine Monitor (VMM) is used
 - The VMM is also called Type-2 hypervisor
 - The VMM runs hosted as an application in the host operating system
 - The VMM distributes hardware resources to VMs
- Some hardware components are emulated, because they are not designed for the concurrent access from multiple operating systems
 - Example: Network adapters
 - The emulation of popular hardware avoids driver issues



Virtualization Basics of the x86 Architecture (1/2)

- x86-compatible CPUs contain 4 privilege levels
 - Objective: Improve stability and security
 - Each process is assigned to a ring permanently and can not free itself from this ring

Implementation of the privilege levels

- The register CPL (Current Privilege Level) stores the current privilege level
- Source: Intel 80386 Programmer's Reference Manual 1986 http://css.csail.mit.edu/6.858/2012/readings/i386.pdf

User Mode

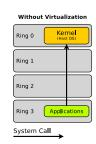
Kernel
Mode
Ring 0

Ring 1

Ring 2

Ring 3

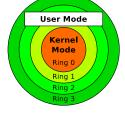
- In ring 0 (= **kernel mode**) runs the kernel
 - Processes in this ring have full access to the hardware
 - ullet The kernel can address physical memory (\Longrightarrow Real Mode)
- In ring 3 (= user mode) run the applications
 - Processes in this ring can only access virtual memory (⇒ Protected Mode)



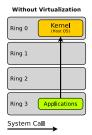
Virtualization Basics of the x86 Architecture (2/2)

Modern operating systems only use 2 privilege levels (rings)

- Reason: Some hardware architectures (e.g. Alpha, PowerPC, MIPS) support only 2 privilege levels
- Exception: OS/2 uses ring 2 for applications, which are allowed to access hardware and input/output interfaces (e.g. graphics drivers)



- If a user-mode process must carry out a higher privileged task (e.g. access hardware), it can tell this the kernel via a system call
 - The user-mode process generates an exception, which is caught in ring 1 and handled there



Full Virtualization

Kernel

Rina 0

Ring 1

Ring 2

Full Virtualization (2/3)

- Full virtualization makes use of the fact, that x86 systems typically use only 2 privilege levels
 - The VMM runs together with the applications in ring 3
 - VMs are located in the less privileged ring 1

 The VMM contains for every exception a treatment, which catches, interprets and executes privileged operations of guest operating systems





Ring 3 VMM Applications

- VMs can only access the hardware via the VMM
 - This ensures controlled access to shared system resources

Full Virtualization (3/3)

• Advantages:

- Only few modifications in the host and guest operating systems are required
- Access to the main resources is only passed through
 guest operating systems operate with almost native processing speed
- Each guest operating system has its own kernel
 high degree of flexibility

Drawbacks:

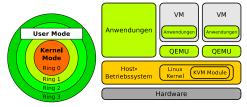
- Switching from one ring to another one requires a context switch => each context switch consumes CPU time
- If an application in the guest operating system requests the execution of a privileged instruction, the VMM provides a replacement function, which commands the execution via the kernel API of the host operating system
 speed losses

Full Virtualization Examples

- Some virtualization solutions, which implement the VMM concept:
 - VMware Server, VMware Workstation and VMware Fusion
 - Microsoft Virtual PC (in the x86 version)
 - Parallels Desktop and Parallels Workstation
 - VirtualBox
 - Kernel-based Virtual Machine (KVM)
 - Mac-on-Linux (MoL)

Kernel-based Virtual Machine (KVM)

- KVM is integrated as a module directly in the Linux kernel
 - KVM core module: kvm.ko
 - Mardware-specific modules: kvm-intel.ko and kvm-amd.ko



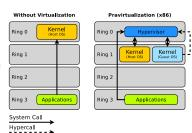
- After loading the modules, the kernel itself operates as a hypervisor
- KVM can only operate with CPUs, which implement hardware virtualization
 - Thus, KVM requires less source code as e.g. Xen
- Besides the kernel modules, KVM contains the emulator QEMU
 - KVM does not provide virtual hardware. This is provided by QEMU
 - CPU virtualization provides the CPU (Intel VT or AMD-V)
 - Main memory and storage is virtualized by KVM
 - I/O is virtualized by a dedicated QEMU process per guest

Paravirtualization (1/4)

- No hardware is virtualized or emulated
 - Does not provide an emulated hardware layer to the guest operating systems, but only an application interface
- Guest operating systems use an abstract management layer
 (⇒ hypervisor) to access the physical resources
 - Hypervisor is a **meta operation system**, which is reduced to a minimum
 - The hypervisor distributes hardware resources among the guest systems, the same way, an operating system would distribute hardware resources among running processes
 - The hypervisor is a **Type-1** hypervisor and runs bare metal
 - A meta operation system allows the independent operation of different applications and operating systems on a single CPU
- The hypervisor runs in located in the privileged ring 0
 - The host operating system is relocated to the less privileged ring 1
 - A host operating system is required because of the device drivers

Paravirtualization (2/4)

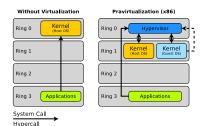
- The host operating system is relocated from ring 0 to ring 1
 - Therefore, the kernel can not execute privileged instructions
 - Solution: The hypervisor provides hypercalls
- Hypercalls are similar to system calls
 - The interrupt numbers are different
 - If an application requests the execution of a system call, a replacement function in the hypervisor is called
 - The hypervisor orders the execution of the system call via the kernel API of the operating system



Advantages and Drawbacks

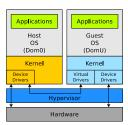
Paravirtualization (3/4)

- Kernels of guest operating systems need to be modified in a way that any system call for direct access to hardware is replaced by the corresponding hypercall
- Catching and verifying system calls by the hypervisor causes just little performance loss



Examples: Xen, Citrix Xenserver, Virtual Iron, VMware ESX Server

Paravirtualization (4/4)



- VMs are called unprivileged domain (DomU)
- The hypervisor replaces the host operating system
 - But the developers can not develop all drivers from scratch and maintain them
 - Therefore, the hypervisor launches an (Linux) instance with its drivers and borrows them
 - This instance is called Domain0 (Dom0)

Drawbacks:

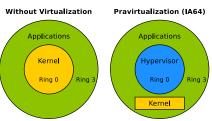
- Kernels of guest operating systems must be modified (adapted) for operation in the paravirtualized context
- Rights holders of proprietary operating systems often reject an adjustment because of strategic reasons
 - ⇒ Often works only with open source operating systems

Advantage:

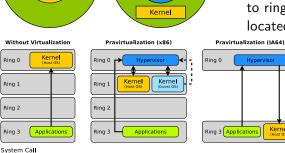
Better performance compared with VMM implementations

Problem: x86-64 Architecture

• The x86-64 architecture (e.g. IA64) does not implement ring 1 and 2



- In the x86-32 architecture, the hypervisor is located in ring 0
- In the x86-64 architecture, the operating system kernel is relocated to ring 3, where the applications are located

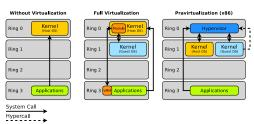


 Locating hardware drivers and applications in the same ring tends to be insecure

Kernel

Summary: Virtualization vs. Pravirtualization

- Paravirtualization requires modified guest systems
 - Type-1 hypervisor runs bare metal (= replaces the host operating system)
 - Hypervisor runs in ring 0 and has full access to the hardware
 - Examples: VMware ESX(i), Xen, Microsoft Hyper-V
- Full virtualization supports unmodified guest systems
 - VMM (Type-2 hypervisor) runs hosted as an application in the host operating system
 - VMM runs in ring 3 at the level of the applications
 - Examples: VMware Workstation, KVM, Oracle VirtualBox, Parallels



Hardware Virtualization (1/2)

- Current CPUs from Intel and AMD contain virtualization extensions for hardware virtualization
 - Advantage: Unmodified operating systems can be used as guest systems
 - The solutions from Intel and AMD are similar but incompatible
- Since 2006, AMD64 CPUs contain the Secure Virtual Machine (SVM) instruction set
 - The solution is called AMD-V and was previously called Pacifica
- The solution from Intel is called VT-x for IA32 CPUs and VT-i for Itanium CPUs
 - The solution of Intel was previously called Vanderpool
- Since Xen version 3, the software supports hardware virtualization
- Windows Server since Version 2008 (Hyper-V) uses hardware virtualization
- VirtualBox supports hardware virtualization
- KVM can only operate with CPUs, which implement hardware virtualization

Hardware Virtualization (2/2)

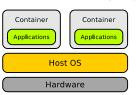
- The hardware virtualization implementation contains a modification of the privilege levels
- A new ring (\Longrightarrow ring -1) for the hypervisor is added
 - The hypervisor or VMM runs in ring -1 and at any time has the full control over the CPU and the resources, because with ring -1 an increased privilege level is implemented compared with ring 0
- VMs, executed inside ring 0 are called HVM
 - HVM = Hardware Virtual Machine
- Advantages:
 - Guest operating systems do not need to be modified (adapted)
 - Even proprietary operating systems (e.g. Windows) can be used as guest systems
 - In contrast to paravirtualization (IA64), the kernel is not executed in the privilege level of the applications

Hardware Virtualization Ring -1 Hypervisor Kernel Ring 0 Rina 1 Rina 2 Ring 3 Applications

Advantages and Drawbacks

Operating System-level Virtualization / Containers (1/2)

- Under a single kernel, multiple identical, isolated system environments are executed
 - No additional operating system is started
 - An isolated runtime environment is created
 - All running applications use the same kernel
 - This kind of virtualization is called **Containers** in SUN/Oracle Solaris
 - This kind of virtualization is called Jails in BSD.



- Applications only see applications from the same virtual environment
- One advantage is the low overhead, because the kernel manages the hardware as usual
- Drawback: All virtual environments use the same kernel
 - Only independent instances of the same operating system are started
 - It is impossible to start different operating systems at the same time

Operating System-level Virtualization / Containers (2/2)

- This type of virtualization is used to execute applications in isolated environments with high security
- Especially Internet service providers, which offer (virtual) root servers, or web services on multi-core processor architectures, use this type of virtualization
 - Little performance loss, high security level
- Examples:
 - SUN/Oracle Solaris (2005)
 - OpenVZ for Linux (2005)
 - Linux-VServer (2001)
 - FreeBSD Jails(1998)
 - Parallels Virtuozzo (2001, commercial version of OpenVZ)
 - FreeVPS
 - Docker (2013)
 - chroot (1982)

Docker



- Container are standard sized boxes to transport goods
- Docker offers a way to
 - package,
 - distribute and
 - run software.
- Containers can run on:
 - Linux (origin)
 - Mac (Beta, Yosemite 10.10)
 - Windows (Beta, Window 10 64 bit)
 - AWS
 - Azure

Docker Overview

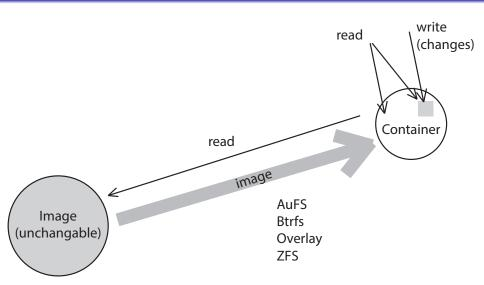
Source: http://pointful.github.io/docker-intro/

WHY

- Run everywhere
 - Regardless of kernel version (2.6.32+)
 - Regardless of host distro
 - Physical or virtual, cloud or not
 - Container and host architecture must match
- Run anything
 - If it can run on the host, it can run in the container
 - i.e. if it can run on a Linux kernel, it can run

WHAT

- High Level It's a lightweight VM
 - Own process space
 - Own network interface
 - Can run stuff as root
 - Can have its own /sbin/init (different from host)
 - "machine container"
- Low Level It's chroot on steroids
 - Can also not have its own /sbin/init
 - Container=isolated processes
 - Share kernel with host
 - No device emulation (neither HVM nor PV) from host)
 - "application container"



Advantages and Drawbacks

Docker CLI (1/2)

List all local images:

>> docker images
REPOSITORY TAG IMAGE ID CREATED SIZE

Run nginx

```
>> docker run -d --name nginx nginx
Unable to find image 'nginx:latest' locally
latest: Pulling from library/nginx
... Pull complete ...
```

Images again:

 >> docker images
 IMAGE ID
 CREATED
 SIZE

 REPOSITORY
 TAG
 IMAGE ID
 CREATED
 SIZE

 nginx
 latest
 04409433b27e
 3 weeks ago
 182.8 MB

List all processes:

>> docker ps CONTAINER ID	IMAGE	COMMAND	CREATED	STATUS
	PORTS	NAMES		
02d5c39c3ba0 minutes	nginx 80/tcp, 443/tcp	"nginx -g 'daemon off" nginx	2 minutes ago	Up 2

Docker CLI (2/2)

Some options:

```
-d, --detach
-P, --publish-all
-p, --publish=[]
-i, --interactive
-t, --tty
```

Publish:

```
>> docker run -d -P --name nginx nginx
7cafcfa878a4761c458f1be9cc7d4f3481a7be8ecd83570f833b2a260287d81a
```

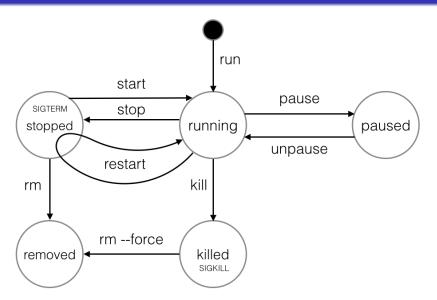
or

```
>> docker run -d -p 80:80 --name nginx nginx
3ee4629dd3233e617dc84343ae89543f919289cc927b643ac233574aa6b01e21
```

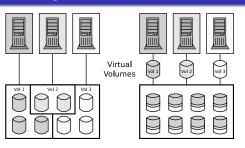
Processes again:

```
>> docker ps
CONTAINER ID IMAGE COMMAND CREATED
STATUS PORTS NAMES
436552260677 nginx "nginx -g 'daemon off" Less than a second ago
Up 2 seconds 0.0.0.0:80->80/tcp, 443/tcp nginx
```

Docker Container Lifecycle



Storage Virtualization



- Storage is provided to users in form of virtual drives (volumes)
- Logical storage is separated from physical storage

- Advantages:
 - Users are independent from the physical limits of drives
 - Reorganizing/expanding the physical storage does not disturb the users
 - Redundancy is provided transparently in the background
 - Better degree of utilization, because the physical storage can be split among the users in a more efficient way
- Drawback: Professional solutions are expensive
- Some Providers: EMC, HP, IBM, LSI and SUN/Oracle

Network Virtualization via Virtual Local Area Networks

- Distributed devices can be combined via VLAN in a single virtual (logical) network
 - VLANs separate physical networks into logical subnets (overlay networks)
 - VLAN-capable Switches do not forward packets of one VLAN into other VLANs
 - A VLAN is a network, over existing networks, which is isolated to the outside
 - Devices and services, which belong together, can be consolidated in separate VLANs
 - Advantage: Other networks are not influenced
 Better security level

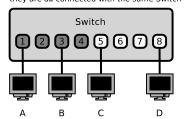
Helpful sources

- Benjamin Benz, Lars Reimann. Netze schützen mit VLANs. 11.9.2006 http://www.heise.de/netze/artikel/VLAN-Virtuelles-LAN-221621.html
- Stephan Mayer, Ernst Ahlers. Netzsegmentierung per VLAN. c't 24/2010. S.176-179

VLAN Types

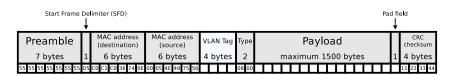
- Oldest Standard: Static VLAN
 - The ports of a Switch are assigned to logical switches
 - Each port is permanently assigned to a VLAN or it connects different VLANs
 - Difficult to automate

Only node A and B, as well as node C and D can commulcate with each other, even though they are all connected with the same Switch



- Latest: Packet-based, dynamic VLAN according to IEEE 802.1Q
 - Network layer packets contain a special VLAN tag
 - Dynamic VLANs can be created, changed and removed purely via software, using scripts

Ethernet Frame with VLAN Tag according to IEEE 802.1Q



• VLAN tag length: 32 bits

Protocol ID (0x8100)	Priority		VLAN ID
16 Bit	3 Bit	1	12 Bit
1 2 3 4 5 6 7 8 9 10 11 12 13 14 15 16	17 18 19	20	21 22 23 24 25 26 27 28 29 30 31 32

Canonical format

- Protocol ID (16 bits) is always set to 0x8100 for IPv4
- 3 bits are used to store the priority (QoS) value
 - 0 represents the lowest and 7 the highest priority
 - With this priority value, certain data (e.g. VoIP) can be prioritized
- ullet Canonical format (1 bit) \Longrightarrow most significant bit of the MAC addresses
 - 0 = Ethernet, 1 = Token Ring
- 12 bits contain the ID of the VLAN to which the packet in the frame belongs to

Examples of Useful Application Areas for VLANs

Telekom Entertain

- DSL connection with telephone line and IPTV (\Longrightarrow *Triple Play*)
- Uses 2 VLANs to transmit the IPTV traffic with a higher priority
 - "Normal" internet via PPPoE via VLAN ID 7
 - IPTV without dialing via VLAN ID 8

Eucalyptus

- Private cloud infrastructure service (IaaS)
- Each virtual machine (instance) is assigned to a security group
 - Each security group has its own firewall rules
- Eucalyptus can be create for each security group a separate VLAN
 - Isolation of the traffic of instances according to the security groups

Data centers or home office

- Separation of the traffic according to economic aspects
- Objective: Protect against operator errors and defective software
 - One VLAN for a "production network" with the critical services
 - An additional VLANs for experiments, project work or children's games

Reasons for using Virtualization (1/2)

- Better hardware utilization
 - Server consolidation: Merge (virtual) servers on fewer physical servers
 - Reduction of costs for hardware, electric energy consumption, cooling, floor space, administration, etc.
- Simplified administration
 - Number of physical servers is reduced
 - Sophisticated management tools exist
 - VMs can be relocated during operation (live migration)
- Simplified deployment
 - New infrastructures and servers can be started manually or automatically within minutes

Reasons for using Virtualization (2/2)

- Maximum flexibility
 - VMs can be easily duplicated and backed up
 - Snapshots of the current state of a VM can be created and restored
- Increased security level
 - VMs are isolated against other VMs and the host system
 - Business critical applications can be encapsulated in a VM and run in a secure environment this way
 - Failure of a VM has no influence to other VMs or the host.
- Optimization of software tests and software development
 - Simultaneous operation of multiple operating systems
 - Test environments can be set up quickly
- Support for old applications
 - Legacy operating systems or legacy applications, for which hardware is hard to obtain, can be reanimated

Drawbacks and Limitations of Virtualization

- Performance loss
 - Modern virtualization technologies are so much sophisticated, that the estimated performance loss is about 5-10%
 - Since modern computer systems provide hardware multi-core CPUs with support for hardware virtualization (Intel VT/VT-x and AMD-V), the performance loss plays an increasingly subordinate role
- Not all hardware can be addressed or emulated
 - Hardware dongles are not always compatible
 - Hardware-accelerated graphic output is hard to realize
- During failure of one host, multiple virtual servers fail
 - Concepts to handle failures and redundant installations are required
- Virtualization is complex
 - Additional know-how is required

Virtualization in Cloud Computing

- Application virtualization (JVM) in platforms like GAE
- Partitioning is only used in fields like cloud gaming because of the height acquisition costs
- Full virtualization is mainly used by cloud service providers, which use KVM to implement their service offerings
 - KVM is supported by multiple private cloud solutions
- Xen (Paravirtualization) is the basis of the AWS
 - Many private cloud solutions support Xen
- Operating system-level virtualization can help in cloud environments to utilize the hardware in a more efficient way
- Storage virtualization allows in cloud data centers to consolidate storage and utilize it in a more efficient way
- Some public and private cloud services use VLANs to separate the network communication of instances from the production network of the physical infrastructure

Virtualization - Conclusion

- Virtualization offers a big potential for savings, but also creates new attack points, especially at hypervisor level
 - VMware distributes the slim virtualization solution ESXi 3.5
 - A virtualization kernel, which has a size of only 32 MB, and a minimal operating system, running bare metal on the hardware
- Virtualization gets more important in the next years because. . .
 - its better energy efficiency, while the electricity costs rise
 - multi-core processors are standard today
 - hardware virtualization is available in almost all modern CPUs
- Hardware emulation ≠ Virtualization
 - Emulation tries to duplicate a different hardware architecture